## CLARE ELLIOTT

HEAD OF HOUSING DELIVERY DIVISION

DEPARTMENT FOR WORK AND PENSIONS

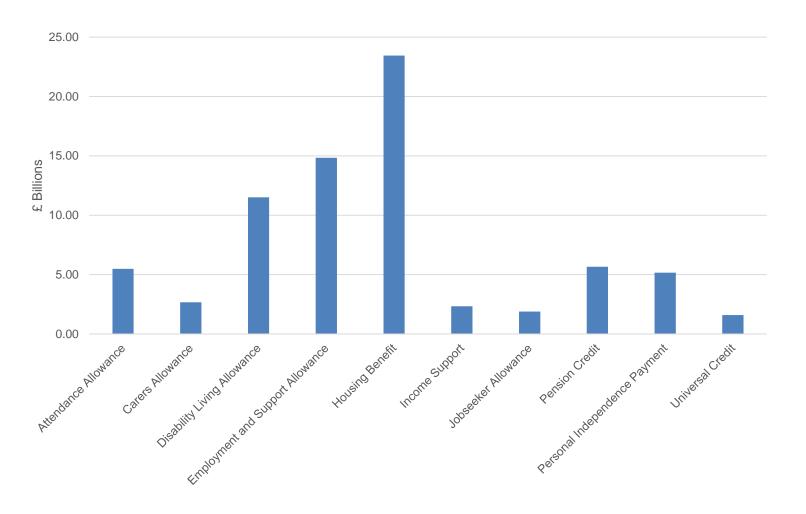


# HOUSING BENEFIT

An Updated Picture



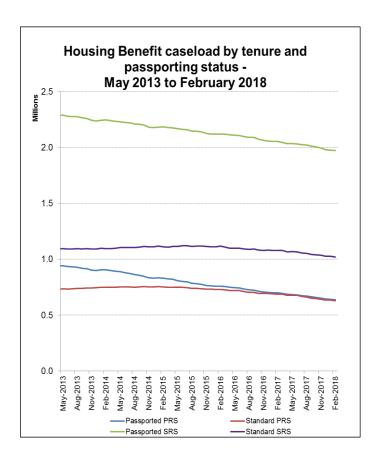
#### ■ 2016/2017 DWP BENEFIT SPEND

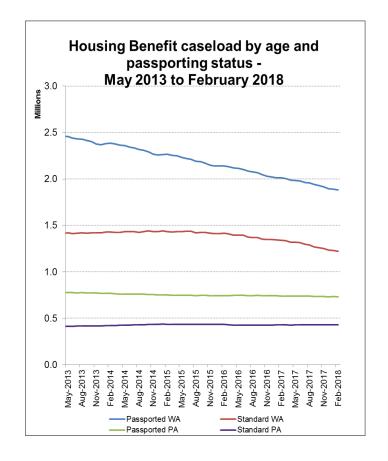




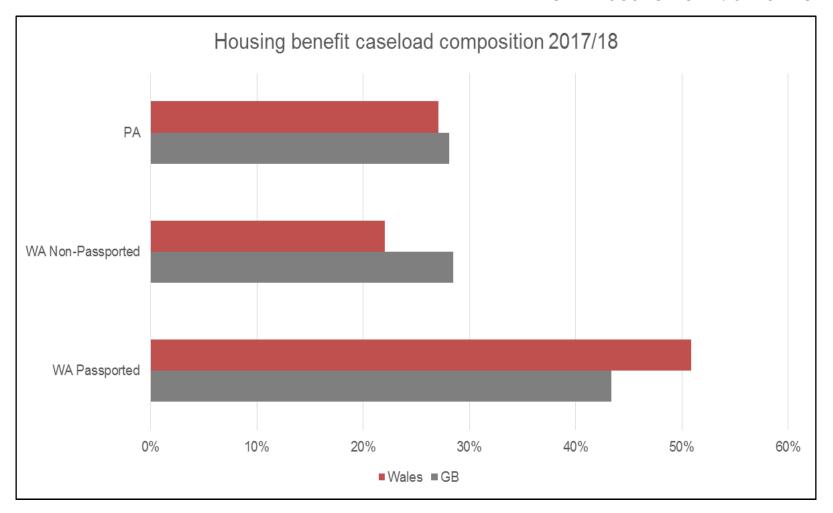
## Housing Benefit caseload

				%
Millions	Feb-2017	Feb-2018	Difference	difference
Total HB caseload	4.5	4.3	-0.3	-6%
Of which:				
Passported - WA	2.0	1.9	-0.1	-7%
Non-passported - WA	1.3	1.2	-0.1	-9%
Pensioners	1.2	1.2	0.0	0%
PRS	1.4	1.3	-0.1	-9%
SRS	3.1	3.0	-O.1	-4%





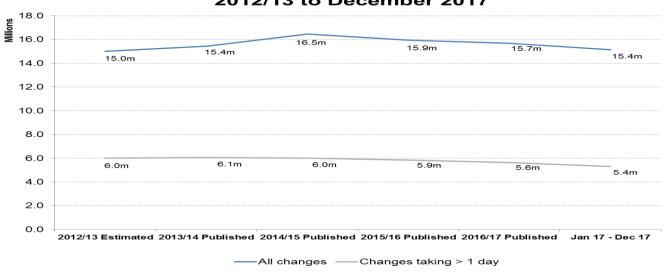




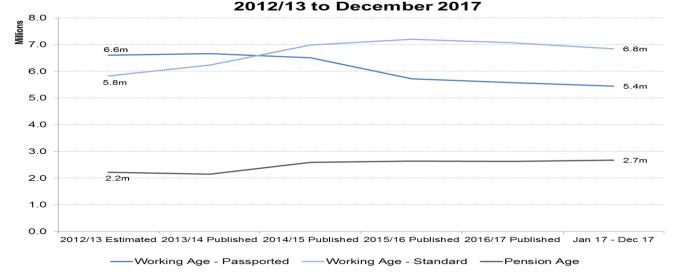
- In 2017/18 Wales had a total caseload of around 230,000.
- Just over half (51%) of the Welsh caseload are working age passported cases. These type of cases
  only make up 43% of the total GB caseload.

SWYDDOGOL-SENSITIF / OFFICIAL-SENSITIVE

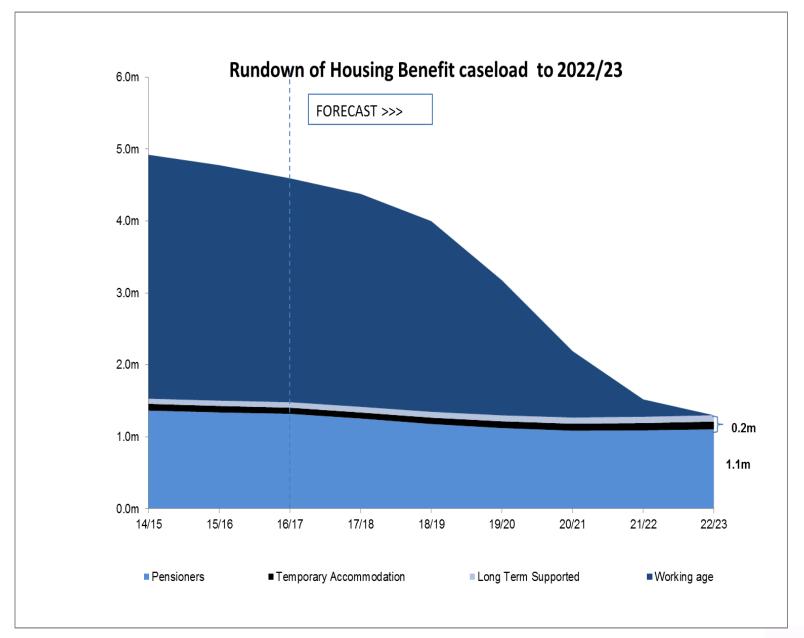




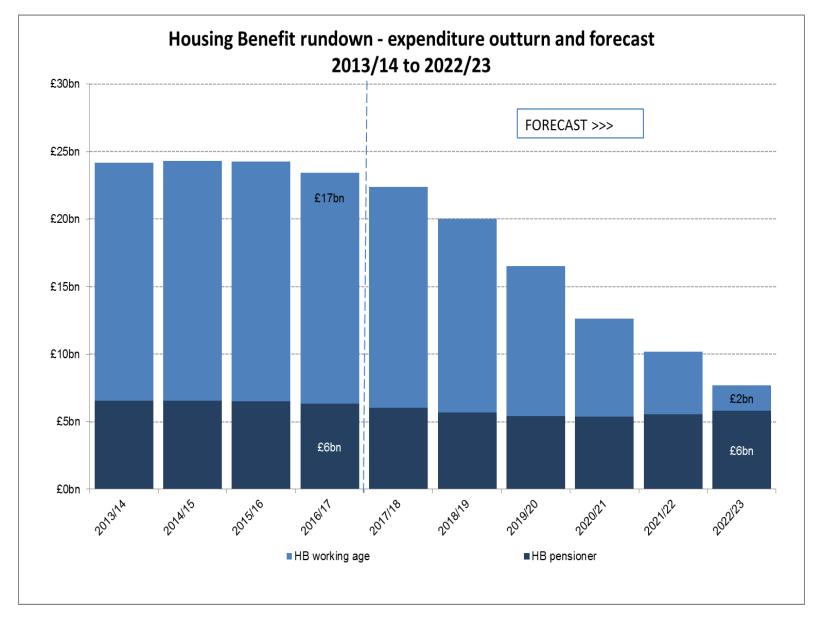














# HOUSING BENEFIT

## PERFORMANCE



#### **HDD DRIVERS OF PERFORMANCE**

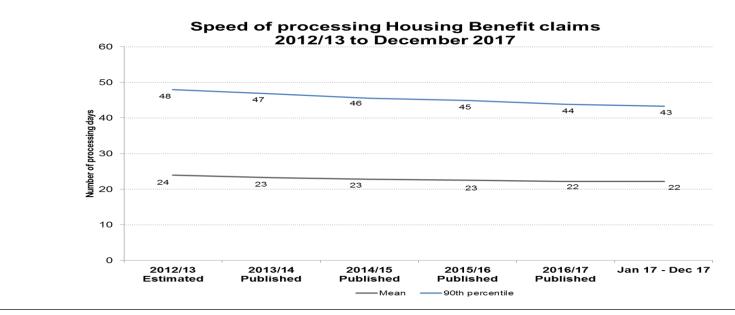
- Speed of Processing
- Measures to tackle Fraud and Error incl.
  - Caseload Management Information
  - ➤ Right Benefit Indicator (VEP from April 18)
  - > Fraud Referrals
- Debt
- Subsidy

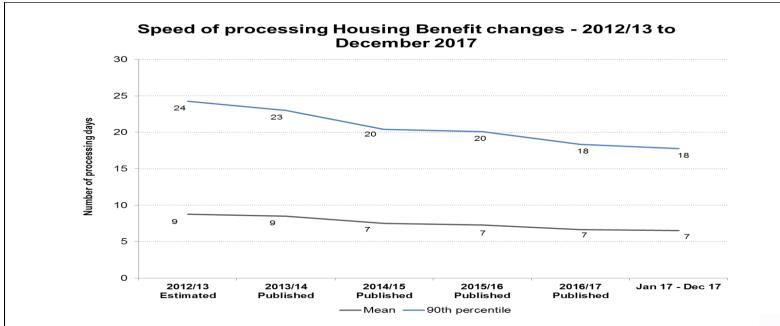


### **SPEED OF PROCESSING**

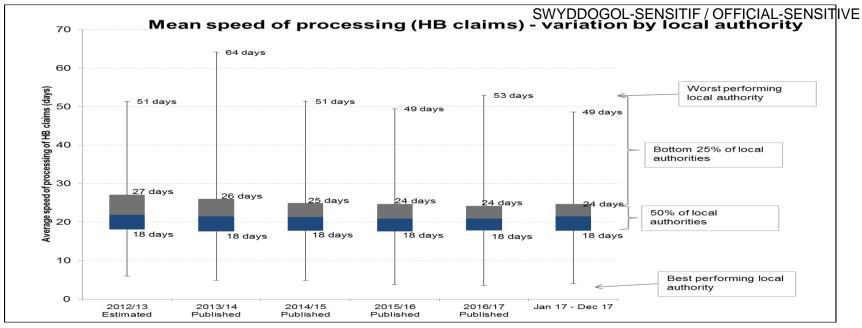


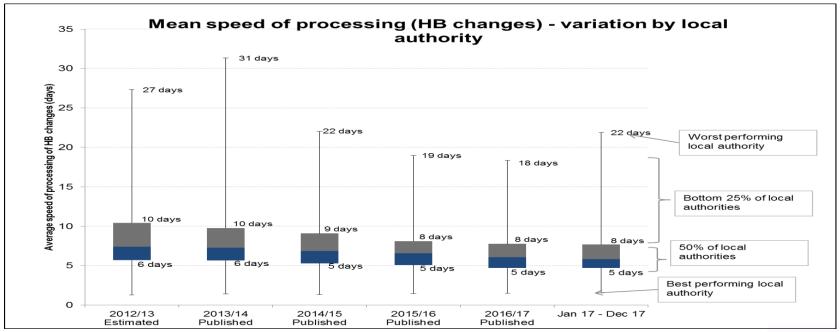
SWYDDOGOL-SENSITIF / OFFICIAL-SENSITIVE



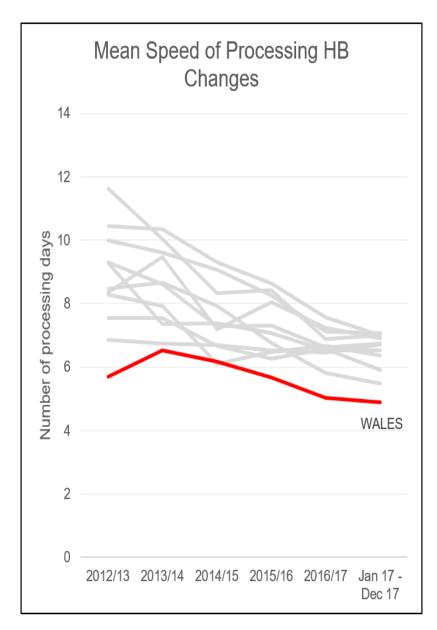


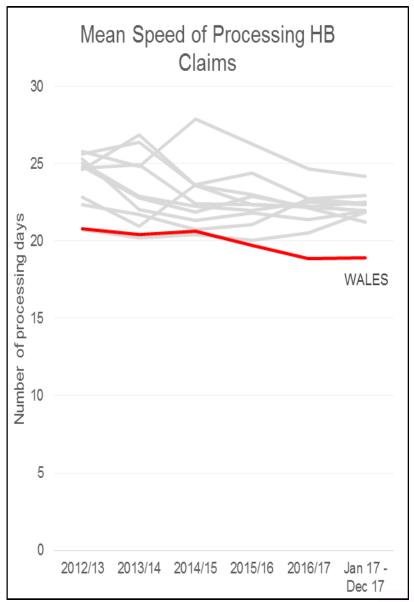








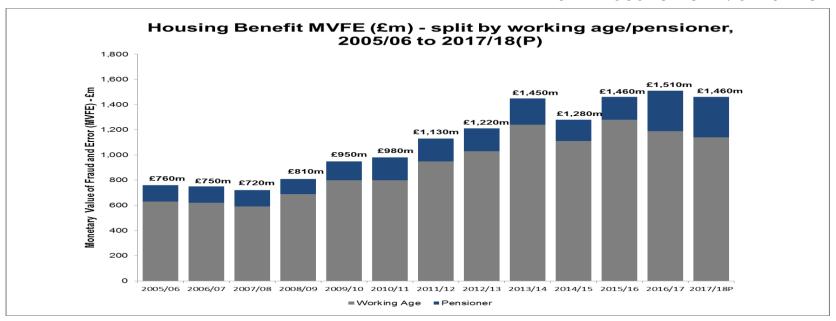


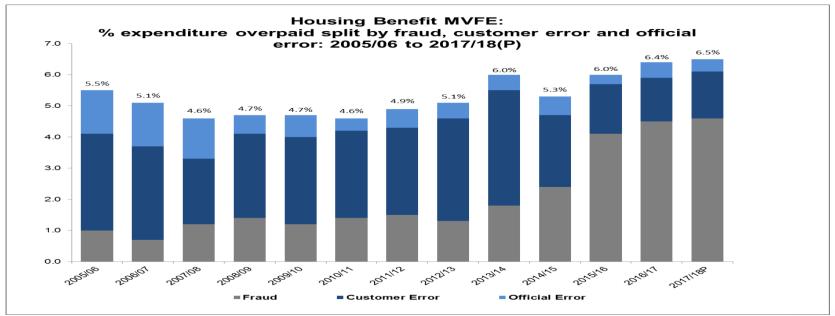





### **FRAUD AND ERROR**

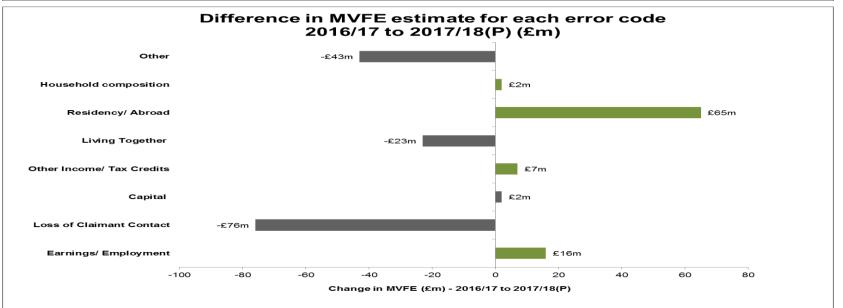














### **TACKLING FRAUD & ERROR - INITIATIVES**

<ul><li>Veri</li></ul>	fied Earnings an	d Pensions	(formerly	y known as	s Wider use	of Real Time	e Information)
------------------------	------------------	------------	-----------	------------	-------------	--------------	----------------

- Fraud Referral Management MI
- Data Matching Tool
- Work of HDD Performance Development Team



### **DEBT**

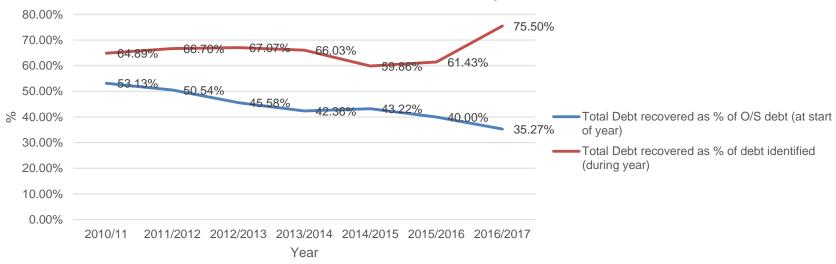


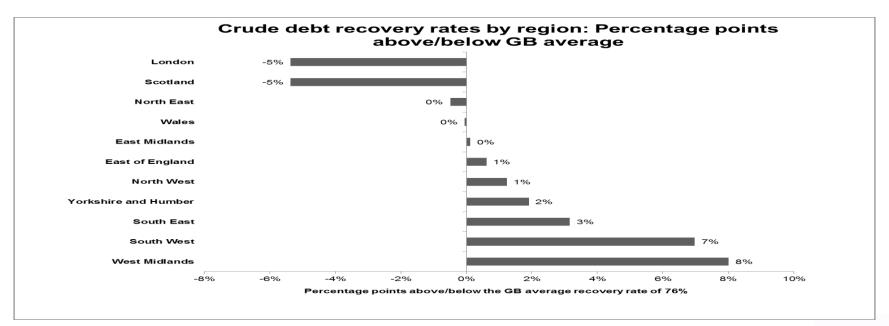
### **HB DEBT**













# **FUNDING**

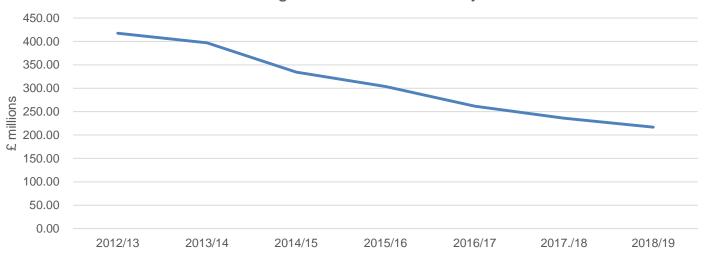


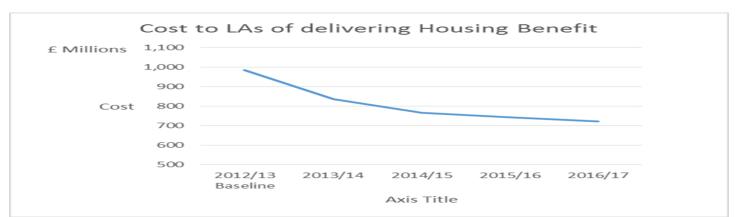
### **FUNDING**

	AVAILABLE FUNDING FOR LA's in 2018/19			
		WALES ONLY		
ADMIN SUBSIDY	216.81	10.66		
DHPs	153	9.34		
VERIFIED EARNINGS AND PENSIONS	25	0.85		
UNIVERSAL SUPPORT	31.5	0.96		
NEW BURDENS	42.9	1.69		



### Housing Benefit Admin Subsidy





Summary of Costs over time						
	2012/13 Baseline	2013/14	2014/15	2015/16	2016/17	Percentage change 12/13 to 16/17
Cost (£)	985,352,000	836,045,430	767,143,435	742,168,852	722,352,886	(27%)
Year on Year		15%	8%	3%	3%	



### **NEW BURDENS FUNDING**

Measure	Budget Owner	2016/17	2017/18	2018/19
DHP Admin	HDD from 16/17	£13.9m	£10,318,440	£10,577,991
Single Fraud Investigation Service (SFIS)	HDD from 17/18	£1.5m	£1,048,166	£897,117
Assessed Income Period (AIP) Removal	HDD from 17/18	£0.4m	£380,000	£575,000
Limiting Support to Two Children	HDD from 17/18		£1,557,238	£628,800
Reduce Temporary Absence outside GB	HDD	£1.6m	£497,981	£471,194
Migrants Access to Benefits	HDD	£0.5m	£500,000	£500,000
Live Service Closure	Universal Credit			£895,700
Universal Credit – New Burdens	Universal Credit		£12.9m	£13.9m
Benefit Cap - £20k and £23k in London	Ben Cap Project	£14.8m	£9,500,883	£7.93m
Bulk Data Match - Real Time	FED	£4.05m	£2.291m	
Information (RTI) Data Cleanse.		£1.5m	£3.2m	
Transition to UC housing payment	UC			£5,818,860
Removal of temporary accommodation from UC	UC			£666,400



# **UPDATES**



### Universal Credit - Updates

- Temporary Accommodation
- Transition to UC Housing Payment
- Severe Disablement Premium
- Managed Migration
- Supported Accommodation
- Welsh Language UC
- Universal Support
- Pensioners



## Housing Delivery Division - Updates

Local Council Tax Reduction Scheme

New Burdens

SFIS

LA Funding



# HORIZON SCANNING



### **ON THE HORIZON**

- Data Sharing Improvements
- HBMS Data Matching Tool
- HB Debt Tracing Service
- Removal of GSI accounts



#### SWYDDOGOL-SENSITIF / OFFICIAL-SENSITIVE



